

5221 EDINA INDUSTRIAL BLVD, EDINA, MN 55439

**FOR LEASE** 



**Lease Rate:** \$4.50 - 8.50 SF/yr (NNN)

**Lot Size:** 5.00 Acres

**Year Built:** 1979

**Building Size:** 59,991 SF

Renovated: 2010



- Located off Hwy 100 & Edina Industrial Blvd exit near I-494
- Close proximity to Bloomington, Eden Prairie, Hopkins, and Minneapolis
- 14' ceilings
- · Dock & drive-in doors

**JGM PROPERTIES** 


1224 W. 96 St. Bloomington, MN 55431 612.290.1037 www.JGMproperties.com For More Information Contact: **ELI RUSSELL**612.290.1037

elir@jgmproperties.com



5221 EDINA INDUSTRIAL BLVD, EDINA, MN 55439

**FOR LEASE** 







#### **JGM PROPERTIES**

1224 W. 96 St. Bloomington, MN 55431 612.290.1037 www.JGMproperties.com For More Information Contact: **ELI RUSSELL**612.290.1037
elir@jgmproperties.com



5221 EDINA INDUSTRIAL BLVD, EDINA, MN 55439

**FOR LEASE** 

#### **PROPERTY OVERVIEW**

This property offers warehouse, industrial, and flex space options ranging from 1,000-20,000 square feet. This property also includes warehouse & office combined space. The wide variety of size options and space types available make this a versatile property for small, medium, or large businesses.

#### **LOCATION OVERVIEW**

JGM Properties has several warehouse and office spaces available for lease at the Pakwa Business Park building located off Hwy 100 and the Edina Industrial Blvd exit, one exit north of I-494 in Edina.

#### **PROPERTY HIGHLIGHTS**

Located off Hwy 100 near I-494

Ample parking

14' clear height

Dock & drive-in doors

Access to heavy power

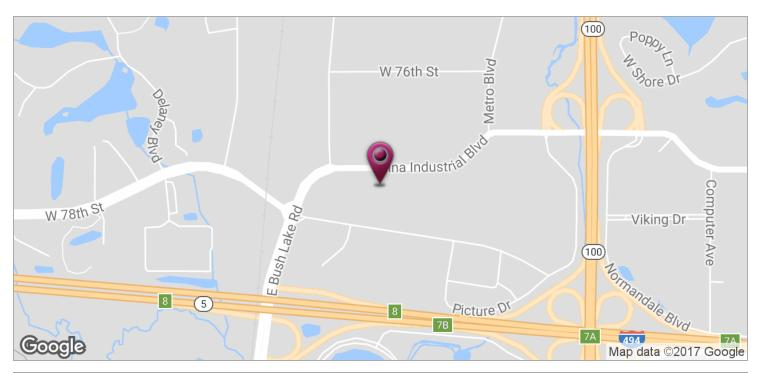






5221 EDINA INDUSTRIAL BLVD, EDINA, MN 55439

**FOR LEASE** 

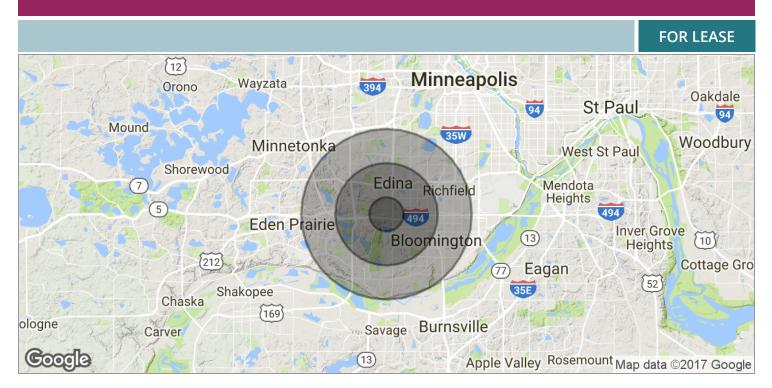




1224 W. 96 St. Bloomington, MN 55431 612.290.1037 www.JGMproperties.com For More Information Contact: **ELI RUSSELL**612.290.1037
elir@jgmproperties.com



5221 EDINA INDUSTRIAL BLVD, EDINA, MN 55439



POPULATION	1 MILE	3 MILES	5 MILES	
TOTAL POPULATION	7,080	70,039	212,365	
MEDIAN AGE	46.6	45.9	41.8	
MEDIAN AGE (MALE)	45.7	44.3	40.5	
MEDIAN AGE (FEMALE)	47.6	47.3	43.0	
HOUSEHOLDS & INCOME	1 MILE	3 MILES	5 MILES	
TOTAL HOUSEHOLDS	3,150	31,561	93,915	
# OF PERSONS PER HH	2.2	2.2	2.3	
# OF PERSONS PER HH AVERAGE HH INCOME	2.2 \$113,822	2.2 \$103,372	2.3 \$100,957	

<sup>\*</sup> Demographic data derived from 2010 US Census