

11501-11595 K-TEL DRIVE, MINNETONKA, MN 55343

FOR LEASE



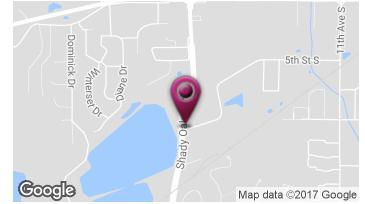
Lease Rate: \$4.50 - 8.50 SF/yr (NNN)

Lot Size: 14.5 Acres

Year Built: 1979

Building Size: 126,939 SF

Renovated: 2010



- Located off Hwy 62 near 169, I-494, and Hwy 7
- Close proximity to Edina, Eden Prairie, Hopkins, and St Louis Park
- 12' ceilings
- · Dock & drive-in doors

JGM PROPERTIES

1224 W. 96 St. Bloomington, MN 55431 612.290.1037 www.JGMproperties.com For More Information Contact: **ELI RUSSELL**612.290.1037
elir@jgmproperties.com



11501-11595 K-TEL DRIVE, MINNETONKA, MN 55343

FOR LEASE







JGM PROPERTIES

1224 W. 96 St. Bloomington, MN 55431 612.290.1037 www.JGMproperties.com For More Information Contact: **ELI RUSSELL**612.290.1037
elir@jgmproperties.com



11501-11595 K-TEL DRIVE, MINNETONKA, MN 55343

FOR LEASE

PROPERTY OVERVIEW

This property offers warehouse, industrial, and flex space options ranging from 4,000-20,000+ square feet. This property also includes warehouse & office combined space. The wide variety of size options and space types available make this a versatile property for small, medium, or large businesses.

LOCATION OVERVIEW

JGM Properties has warehouse and office spaces available for lease at the Encore Business Park building located off Hwy 62 near I-494 & Hwy 7 in Minnetonka.

PROPERTY HIGHLIGHTS

Located near Shady Road Road & Excelsior Blvd

Ample parking

12' clear height

Dock & drive-in doors

Access to heavy power

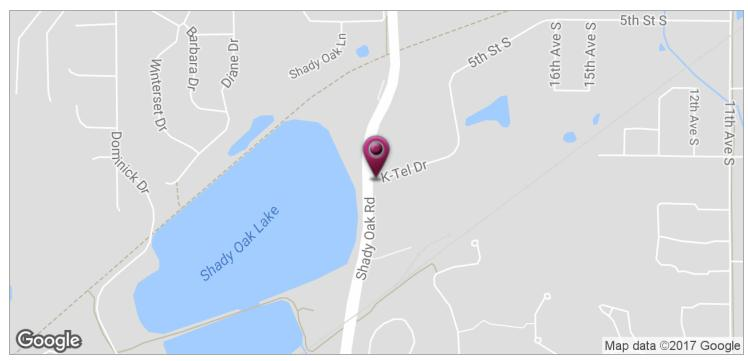






11501-11595 K-TEL DRIVE, MINNETONKA, MN 55343

FOR LEASE

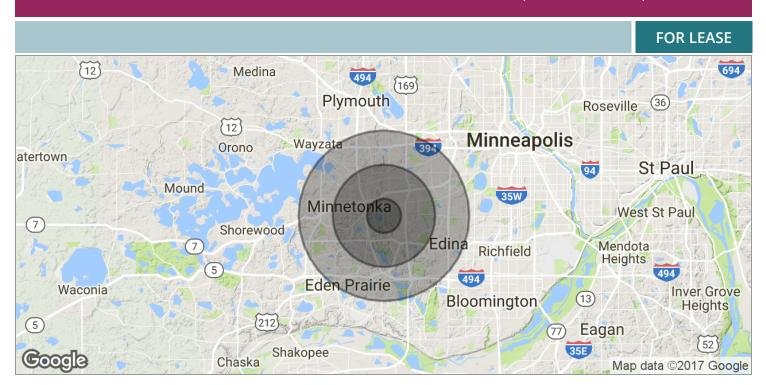




1224 W. 96 St. Bloomington, MN 55431 612.290.1037 www.JGMproperties.com For More Information Contact: **ELI RUSSELL**612.290.1037
elir@jgmproperties.com



11501-11595 K-TEL DRIVE, MINNETONKA, MN 55343



POPULATION	1 MILE	3 MILES	5 MILES	
TOTAL POPULATION	7,446	61,705	173,849	
MEDIAN AGE	39.2	40.0	40.1	
MEDIAN AGE (MALE)	38.3	38.9	38.9	
MEDIAN AGE (FEMALE)	40.2	40.9	41.0	
HOUSEHOLDS & INCOME	1 MILE	3 MILES	5 MILES	
TOTAL HOUSEHOLDS	3,489	27,890	76,985	
TOTAL HOUSEHOLDS # OF PERSONS PER HH	3,489 2.1	27,890 2.2	76,985 2.3	
	-,	,	,	

^{*} Demographic data derived from 2010 US Census